

Interest rates do not need to rise much further in Europe

European equities | March 2023



Paul Doyle
Head of Large Cap European Equities

- Europe acted quickly to reduce its dependence on Russian energy, and inflation has reduced – but it won't fall back to previous levels
- There are green shoots in Europe with significant potential demand for durable goods, but signals are mixed
- We do not expect the European Central Bank to raise rates by as much as the market expects, and stock prices still have upside

It is said that necessity is the mother of invention, and Europe has moved swiftly to defuse its dependence on Russian gas. Facing soaring prices, households cut energy consumption by turning down their thermostats, while businesses burnt less gas yet maintained production. Europe also got lucky with a mild winter. To address supply challenges, Germany has built its first five floating liquified natural gas (LNG) terminals¹ and Norwegian gas is flowing into Poland for the first time².

With the immediate crisis abating, gas prices have tumbled (Figure 1), bringing down inflation and lifting business sentiment – all of which is good for stocks. European inflation was the product of pandemic-related supply constraints exacerbated by the effects of the Ukraine war. We expect consumer price inflation to moderate to 3%-4% by year-end, a plus for the European economy.

¹ Reuters, Germany says fifth floating LNG terminal to be built by end of 2022, 19 July 2022

² Euronews, Norway-Poland gas pipeline opens in key move to cut dependency on Russia, 27 September 2022

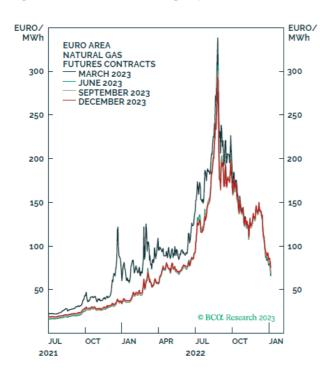


Figure 1: Euro area natural gas prices

Source: Intercontinental Exchange, Ice Futures Limited, January 2023

Longer term, we believe inflation will not fall back to the 2% levels we have been used to for 20 years, but rather will remain closer to 4%. Reasons for this include: a shortfall of commodities after years of low capital expenditure, the reopening of China's economy as Covid subsides, Europe's ageing population, European subsidies for green transition, deglobalisation, and military tension in Europe. This will all lead to higher bond yields and more market volatility, and therefore lower PE (price to earnings) multiples than in the recent past.

Mixed signals on the strength of the economy

There are green shoots in Europe, but signals are mixed. The best leading indicator is money supply, which looks like softening further. If inflation lessens as we anticipate, demand will pick up. There is significant potential demand for durable goods in Europe, unlike in the US where demand is already higher than it was pre-Covid.

Also positive is the end of China's zero-Covid policy. With 8% of European sales going there³, only south-east Asia sells more. As Covid infections in China fall and consumers begin to travel, they will spend more. Supply chain problems will ease, and stronger Chinese demand will reduce the pressure to devalue the renminbi. This too is positive for Europe.

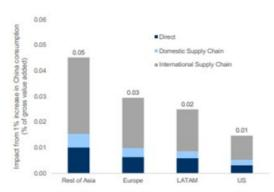
Sectors in Europe with most exposure to China are semiconductors, materials, luxury goods, energy and autos. China accounts for a quarter of semiconductor demand and 16% of luxury goods⁴.

³ Morgan Stanley research, as at June 2022

⁴ Morgan Stanley research, as at June 2022

Figure 2: China in four charts

Exhibit 1: The European economy is more exposed to a China consumption recovery than other non-Asia regions



Source: WIDD, Morgan Stanley Research; Note: Gross valued added (GVA) assesses the output of an economy, based on the production approach of the national accounting system, and the sum of GVA plus taxes our products in a product in consults of CPA.

Exhibit 3: We forecast a sharp recovery in China household consumption in 2023 ...

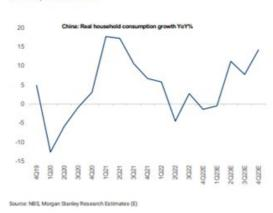


Exhibit 4: ... with GDP growth picking up sharply from 2Q onwards

Source: CEIC, WND, Morgan Stanley Research



Source: Morgan Stanley Research estimates, January 2023

Biggest ever valuation discount

Turning to equities, valuations (including Europe) look reasonable after 2022's falls. Europe is at its biggest ever discount to the US. PEs based on the next 12 months' earnings are 10x in Europe and 17x in the US⁵. US corporates may be more profitable than others, but a stronger China and weaker US dollar will boost valuations outside the US.

In the unlikely event that European stocks fall this year, it will be because of earnings compression.

⁵ Bloomberg, as at February 2023

The US is different

The neutral rate of interest is the rate of interest equivalent to the amount of investment a country makes with its savings. Anything that lowers savings or raises investment will boost the neutral interest rate. It is highest in the US, meaning the US economy can withstand higher interest rates than other countries.

In the US, the neutral rate has been low since the global financial crisis: households and companies were paying down debt, causing a savings glut which lowered the price of money. Globalisation and excess savings elsewhere in the world accentuated this. These trends are now reversing so the neutral rate of interest is rising. Ageing demographics means the dependency ratio – the proportion of non-workers relative to workers – rises. So output will fall relative to spending, and this is inflationary.

Interest costs for the US government will rise, as they will for other governments, perhaps to the levels of the early 1990s. Longer term, a higher cost of capital will reduce systemic risk in economies and capital markets as leverage and capital misallocation will be penalised. Meanwhile, the war in Ukraine should accelerate investment in renewables, boosting productivity in Europe.

In the short term, the risks to US asset prices (equities and bonds) persist as slowing inflation boosts real wages. Nominal wage growth will lag inflation given the tight US labour market. Higher real wages boost consumer spending, so the economy may overheat – a dangerous proposition since the US Federal Reserve would be forced to hike rates again and shares would not respond well.

Inflationary risks are falling

We do not expect the European Central Bank to raise rates by as much as the market expects. The neutral rate of interest in Europe is low – far lower than in the US. Europe's economy is too fragile to weather the rate hikes seen from the Fed. The real neutral rate in Germany is around zero and Italy's is negative. Germany might survive rates of 2.5%; Italy could not.

In summary, inflation in Europe was caused by a supply-side shock but a wage/price spiral has been averted. Rates do not need to rise that much in Europe, which means stock prices still have upside.



Important Information

For use by professional clients and/or equivalent investor types in your jurisdiction (not to be used with or passed on to retail clients). For marketing purposes.

This document is intended for informational purposes only and should not be considered representative of any particular investment. This should not be considered an offer or solicitation to buy or sell any securities or other financial instruments, or to provide investment advice or services. Investing involves risk including the risk of loss of principal. Your capital is at risk. Market risk may affect a single issuer, sector of the economy, industry or the market as a whole. The value of investments is not guaranteed, and therefore an investor may not get back the amount invested. International investing involves certain risks and volatility due to potential political, economic or currency fluctuations and different financial and accounting standards. The securities included herein are for illustrative purposes only, subject to change and should not be construed as a recommendation to buy or sell. Securities discussed may or may not prove profitable. The views expressed are as of the date given, may change as market or other conditions change and may differ from views expressed by other Columbia Threadneedle Investments (Columbia Threadneedle) associates or affiliates. Actual investments or investment decisions made by Columbia Threadneedle and its affiliates, whether for its own account or on behalf of clients, may not necessarily reflect the views expressed. This information is not intended to provide investment advice and does not take into consideration individual investor circumstances. Investment decisions should always be made based on an investor's specific financial needs, objectives, goals, time horizon and risk tolerance. Asset classes described may not be suitable for all investors. Past performance does not guarantee future results, and no forecast should be considered a guarantee either. Information and opinions provided by third parties have been obtained from sources believed to be reliable, but accuracy and completeness cannot be guaranteed. This document and its contents have not been reviewed by any regulatory authority..

In Australia: Issued by Threadneedle Investments Singapore (Pte.) Limited ["TIS"], ARBN 600 027 414. TIS is exempt from the requirement to hold an Australian financial services licence under the Corporations Act 2001 (Cth) and relies on Class Order 03/1102 in respect of the financial services it provides to wholesale clients in Australia. This document should only be distributed in Australia to "wholesale clients" as defined in Section 761G of the Corporations Act. TIS is regulated in Singapore (Registration number: 201101559W) by the Monetary Authority of Singapore under the Securities and Futures Act (Chapter 289), which differ from Australian laws. In Singapore: Issued by Threadneedle Investments Singapore (Pte.) Limited, 3 Killiney Road, #07-07, Winsland House 1, Singapore 239519, which is regulated in Singapore by the Monetary Authority of Singapore under the Securities and Futures Act (Chapter 289). Registration number: 201101559W. This advertisement has not been reviewed by the Monetary Authority of Singapore. In Hong Kong: Issued by Threadneedle Portfolio Services Hong Kong Limited 天利投資管理香 港有限公司. Unit 3004, Two Exchange Square, 8 Connaught Place, Hong Kong, which is licensed by the Securities and Futures Commission ("SFC") to conduct Type 1 regulated activities (CE:AQA779). Registered in Hong Kong under the Companies Ordinance (Chapter 622), No. 1173058.

In Japan: Issued by Columbia Threadneedle Investments Japan Co., Ltd. Financial Instruments Business Operator, The Director-General of Kanto Local Finance Bureau (FIBO) No.3281, and a member of Japan Investment Advisers Association and Type II Financial Instruments Firms Association.

In the UK: Issued by Threadneedle Asset Management Limited, No. 573204 and/or Columbia Threadneedle Management Limited, No. 517895, both registered in England and Wales and authorised and regulated in the UK by the Financial Conduct Authority.

In the EEA: Issued by Threadneedle Management Luxembourg S.A., registered with the Registre de Commerce et des Sociétés (Luxembourg), No. B 110242 and/or Columbia Threadneedle Netherlands B.V., regulated by the Dutch Authority for the Financial Markets (AFM), registered No. 08068841.

In Switzerland: Issued by Threadneedle Portfolio Services AG, an unregulated Swiss firm or Columbia Threadneedle Management (Swiss) GmbH, acting as representative office of Columbia Threadneedle Management Limited, authorised and regulated by the Swiss Financial Market Supervisory Authority (FINMA).

In the Middle East: This document is distributed by Columbia Threadneedle Investments (ME) Limited, which is regulated by the Dubai Financial Services Authority (DFSA). For Distributors: This document is intended to provide distributors with information about Group products and services and is not for further distribution. For Institutional Clients: The information in this document is not intended as financial advice and is only intended for persons with appropriate investment knowledge and who meet the regulatory criteria to be classified as a Professional Client or Market Counterparties and no other Person should act upon it.

This document may be made available to you by an affiliated company which is part of the Columbia Threadneedle Investments group of companies: Columbia Threadneedle Management Limited in the UK; Columbia Threadneedle Netherlands B.V., regulated by the Dutch Authority for the Financial Markets (AFM), registered No. 08068841.

Columbia Threadneedle Investments is the global brand name of the Columbia and Threadneedle group of companies.

columbiathreadneedle.com

03.23 | 5482269